ELSEVIER

Contents lists available at ScienceDirect

Cognition

journal homepage: www.elsevier.com/locate/cognit





Belief in control: Voluntary choice enhances subsequent task performance under undefeated choice-outcome causation

Xiaoxiao Luo a,b,1,*, Lihui Wang c,d,e,1, Xiaolin Zhou a,b,f,**

- ^a Shanghai Key Laboratory of Mental Health and Psychological Crisis Intervention, School of Psychology and Cognitive Science, East China Normal University, Shanghai, China
- b Beijing Key Laboratory of Behavior and Mental Health, School of Psychological and Cognitive Sciences, Peking University, Beijing, China
- c Shanghai Key Laboratory of Psychotic Disorders, Shanghai Mental Health Center, Shanghai Jiao Tong University School of Medicine, Shanghai, China
- d Institute of Psychology and Behavioral Science, Shanghai Jiao Tong University, Shanghai, China
- ^e Shanghai Center for Brain Science and Brain-Inspired Intelligence Technology, Shanghai, China
- f PKU-IDG/McGovern Institute for Brain Research, Peking University, Beijing, China

ARTICLE INFO

Keywords: Voluntary choice Volition Choice-outcome relation Control belief Visual search

ABSTRACT

Humans have volition through which they act upon and change the external environment. As an exercise of volition, making a voluntary choice facilitates subsequent behavioral performance relative to making a forced choice. However, it is unclear how this facilitation is constrained by the perceived relationship between a choice and its outcome. In a series of experiments, participants were free or forced to choose one of two presented pictures. The outcome of the choice was then revealed, which could be: always the chosen picture or always the unchosen picture (i.e., confirmed choice-outcome causation), a blank screen with no picture at all (i.e., unrevealed choice-outcome relation), the chosen or unchosen picture with equal probability (i.e., defeated choiceoutcome causation), or a third picture different from the two preceding options (again, defeated choiceoutcome causation). Participants then complete a visual search task with the task-irrelevant picture (or the blank screen) serving as a background. Results showed that search performance was improved after a voluntary choice under both confirmed causation and unrevealed relation, but not under defeated causation. Over individuals, the improved performance due to voluntary choice under confirmed causation positively correlated with the improved performance under unrevealed relation, and with reported belief in controlling the outcome of the choice. Our findings suggest that the exercise of volition motivates subsequent behavior, and this motivation is restricted to "undefeated" choice-outcome causation which affords a belief in controlling the outcome by exerting volition.

1. Introduction

Every day we make choices, ranging from choosing which shirt to wear to choosing which public policy to vote for. It is believed that choice is a psychological and biological necessity (Leotti, Iyengar, & Ochsner, 2010) and that even not choosing is still a choice. A voluntary choice can express human volition. By making voluntary choices (i.e., freely choosing an option among alternatives) versus forced choices (i.e., being forced to choose a predefined option), we exercise control over the environment and gain a sense of agency and self-efficacy (Bandura & Wood, 1989; Haggard, 2017, 2019).

1.1. Making voluntary choices facilitates subsequent task performance

In a choice-task paradigm where participants are asked to make a choice before completing a task, it has been shown that relative to making a forced choice, making a voluntary choice improves subsequent performance in a broad range of tasks (e.g., Lewthwaite, Chiviacowsky, Drews, & Wulf, 2015; Murayama et al., 2015; Murty, DuBrow, & Davachi, 2015; Patall, Cooper, & Robinson, 2008; Sanli, Patterson, Bray, & Lee, 2013). For example, students performed better on classroom tests when they could freely choose one of different homework before the test compared to when they had no choice (Patall, Cooper, & Wynn, 2010);

^{*} Correspondence to: X. Luo, School of Psychology and Cognitive Science, East China Normal University, 3663 N. Zhongshan Rd., Shanghai 200062, China.

^{**} Correspondence to: X. Zhou, School of Psychological and Cognitive Sciences, Peking University, No.5 Yiheyuan Road, Haidian District, Beijing 100871, China. *E-mail addresses*: xxluo@psy.ecnu.edu.cn (X. Luo), xz104@pku.edu.cn (X. Zhou).

¹ These authors contributed equally to this work.

in motor learning tasks, learners who could freely choose a practice context (e.g., the number of practice repetitions, the repetition order during multi-task learning, etc.) learned faster than learners whose practice context was predefined (Sanli et al., 2013).

X. Luo et al.

Moreover, the improved performance after a voluntary choice was observed even when making a choice "irrelevant" to the subsequent task (Lewthwaite et al., 2015; Murayama et al., 2015; Murty et al., 2015). For example, in a golf putting task, participants who could freely choose the color of golf balls performed better than those who were forced to choose the predefined color (Lewthwaite et al., 2015); in a time estimation task, participants performed better when they could freely choose the appearance of the stopwatch used in the task compared to when they were forced to choose the predefined appearance (Murayama et al., 2015).

1.2. The explanation of the facilitatory effect of making voluntary choices

Despite the evidence for a facilitatory effect, it is yet unclear why a voluntary choice can facilitate subsequent task performance. A frequently discussed account is that making a voluntary choice is valuable and rewarding, which satisfies the need for control or autonomy, and hence, enhances motivation in the subsequent task (Deci & Ryan, 1985; Leotti et al., 2010; Leotti & Delgado, 2011, 2014; Murayama, Izuma, Aoki, & Matsumoto, 2016; Patall, 2019; Reber, Canning, & Harackiewicz, 2018). Considering the fact that even making a task-irrelevant voluntary choice could facilitate subsequent task performance (Lewthwaite et al., 2015; Murayama et al., 2015; Murty et al., 2015), we may come to the notion that the opportunity or the mere action of choosing voluntarily is sufficient to motivate subsequent behavior (Deci & Ryan, 1985; Reber et al., 2018).

This notion emphasizes the act of making a voluntary choice, but little attention is paid to the role of the outcome of the choice, which is at odds with real-world situations where most actions are undertaken to achieve specific outcomes. One of the core features of human volition is teleology - a voluntary action is made for the reason of achieving or advancing a goal state through that action (Haggard, 2019). It has been shown that the selection of a voluntary action depends critically on the associations between the action and the outcome (Chambon et al., 2020; Elsner & Hommel, 2004; Soon, Brass, Heinze, & Haynes, 2008). Humans are inclined to build up a causal relation between a voluntary action and the appearance of a certain outcome following that action (Desantis, Roussel, & Waszak, 2011; Dogge, Schaap, Custers, Wegner, & Aarts, 2012; Moore & Haggard, 2008). A strong belief in this causal relation results in a strong engagement of behavioral efforts (Bandura & Wood, 1989), and undermining this belief attenuates the motivation to act (Huys & Dayan, 2009; Rigoni, Kühn, Sartori, & Brass, 2011). Similarly, individuals' motivation to perform can be enhanced when actions have even trivial and constant perceptual effects (Eitam, Kennedy, & Higgins, 2013; Karsh & Eitam, 2015; Karsh, Eitam, Mark, & Higgins, 2016). It is possible that whether a voluntary choice motivates subsequent behaviors depends crucially on the extent to which the outcome of the choice is believed to be controlled by the choice, rather than the mere act of choosing.

In previous studies which showed that voluntary choices facilitated subsequent behaviors, the outcome of the choice always turned out to be the chosen option. For instance, choosing a homework option in the classroom was followed by doing the chosen homework after school (Patall et al., 2010); choosing the color of a golf ball was followed by the inclusion of the golf ball with the chosen color in the subsequent putting task (Lewthwaite et al., 2015). Given the constant linkage between the choice and its outcome, a causal relation could be built up in the way that the choice causes the outcome to appear despite the fact that the relation between the choice and its outcome can be manipulated. By manipulating this choice-outcome relation, here we investigate how the facilitatory effect of voluntary choice could be constrained; and the extent to which these constraints can help facilitate the effect of

voluntary choice, revealing the mechanism underlying the facilitatory effect.

1.3. The present study

In this study, we investigate how performance in a simple cognitive task, namely visual search (Theeuwes, 1991; Wolfe, 1994), is affected by a preceding voluntary (vs. forced) action of choosing between two alternative pictures which could serve as a task-irrelevant background picture in the search task. Crucially, the relation between the act of making a choice (i.e., choosing a picture) and its outcome (i.e., the display of a picture after the choice) was manipulated by changing the presentation of the background picture (Fig. 1).

In Experiment 1, there were three sub-experiments (Fig. 1A, B, and C) in which the causal relation between the choice and its outcome was confirmed by the presentation of the *chosen* picture as the background in Experiment 1A (i.e., confirmed choice-outcome causation where the background could be controlled by the preceding choice), or defeated by the presentation of either the chosen or unchosen picture with equal probability in Experiment 1C (i.e., defeated choice-outcome causation where the background could not be controlled by the preceding choice). In Experiment 1B, no picture was presented after choices, and hence the causal relation was neither confirmed nor defeated, namely unrevealed choice-outcome relation. It appears that this "unrevealed relation" is similar to "defeated causation", since "no outcome after choices" is seemingly equivalent to "the outcome cannot be controlled by the choice". However, there is evidence that making a voluntary action and anticipating a possible outcome is sufficient for the sense of agency, whereas the actual presentation of the outcome is not necessary (Moore & Haggard, 2008; Moore, Lagnado, Deal, & Haggard, 2009). Thus, it is possible that individuals would (implicitly) anticipate the outcome of a voluntary choice before an outcome was actually revealed, and still hold the (implicit) belief that the outcome could be controlled by the choice.

Therefore, both confirmed causation and unrevealed relation may afford a belief in controlling the outcome by making a voluntary choice, whereas defeated causation may weaken or eliminate this belief. That is, this belief in control might be held as long as choice-outcome causation is "undefeated". Here the term "undefeated choice-outcome causation", referring to the opposite of "defeated choice-outcome causation", covers confirmed causation and unrevealed relation in the present study. We predicted that visual search performance would be enhanced after making a voluntary (vs. forced) choice under undefeated causation (e.g., confirmed causation and unrevealed relation), but not under defeated causation.

While the three different choice-outcome relations in Experiment 1 were conducted on different groups of individuals, Experiment 2 tested the reliability of the results with a within-subject design. Moreover, if there is a similar component (e.g., belief in control) underlying "undefeated" choice-outcome causation, the effect of voluntary choice under confirmed causation would correlate with the effect under unrevealed relation. The within-subject design allowed us to test this correlation.

In Experiment 3 (Fig. 1D), we tested an alternative account, that is, the facilitatory effect of voluntary choice was due to the high predictability of the outcome of the choice, rather than choice-outcome causation. To test this account, we fixed the outcome of the choice by always presenting one constant picture as the background such that the outcome (i.e., the background picture) was fully predictable but unrelated to the choice (i.e., could not be controlled by the preceding choice, forming defeated choice-outcome causation). We predicted that the facilitatory effect of voluntary choice would still be observed if this effect could be explained by the predictability account.

In Experiment 4, we added a baseline (no choice) condition in which participants completed a picture-localization task (see the bottom-left panel of Fig. 1) before the visual search. This localization task did not involve any explicit choice-making but just a button press. The baseline condition would allow us to adjudicate whether a voluntary choice

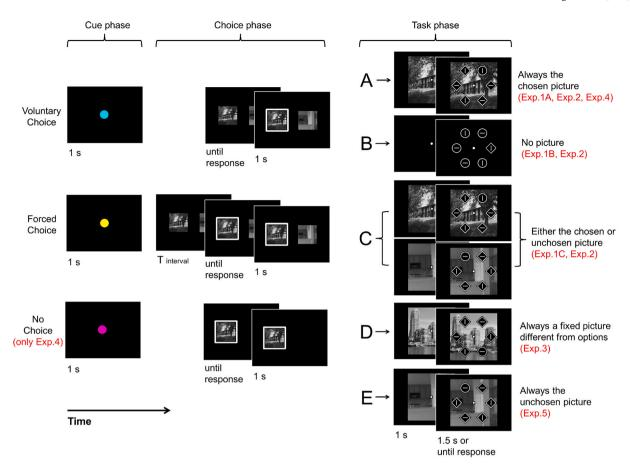


Fig. 1. The sequence of events for all experiments. Each trial consisted of three successive phases: cue phase, choice phase, and task phase. In the cue phase, a colored dot was presented to signal the choice type in the current trial. In the choice phase of the voluntary and forced choice conditions, two pictures were presented and participants were free (voluntary choice) or forced (forced choice) to choose one via a button press. Note that the screen lasting for T_{interval} in the forced choice condition was to balance exposure time between conditions (for details see *Pilot Experiment* in *Supplementary Materials*). Specifically, in Experiment 4, an additional "no choice" condition was included, in which only one picture was presented and participants were asked to indicate the location (left vs. right) of the picture. Then in the task phase, participants were asked to complete a visual search task in which the search target was a unique shape among distractors. Crucially, there was a task-irrelevant background for the visual search task, which could be: (A) always the chosen picture (i.e., confirmed choice-outcome causation) in Experiment 1A (B) always a blank screen where no picture was presented at all (i.e., unrevealed choice-outcome relation) in Experiment 1B, (C) either the chosen or the unchosen picture with equal probability (i.e., defeated choice-outcome causation) in Experiment 1C, (D) always a fixed picture that had never been presented as an option in the choice phase (i.e., again defeated choice-outcome causation, but the outcome of choice was predictable) in Experiment 3, and (E) always the unchosen picture (i.e., confirmed choice-outcome causation, although the previous choice was unfulfilled) in Experiment 5. Experiment 2 included (A), (B), and (C) in a within-subject design. There were blank screens with fixation between phases, which were not shown in this figure.

improves (i.e., motivates) or a forced choice impairs (i.e., demotivates) subsequent task performance.

In Experiment 5, the *unchosen* picture was presented as the background (Fig. 1E), leading to an undesired situation where the actual choice was unfulfilled. However, participants could mitigate this situation and maintain choice-outcome causation by choosing the unwanted option. This arrangement would discriminate whether the facilitatory effect of voluntary choice was more due to the fulfilled voluntary choice or the controllable outcome by making a voluntary choice. We predicted that the facilitated performance would still be observed because choice-outcome causation still held. To provide collaborative evidence, we also collected post-experiment data concerning participants' subjective feelings (e.g., control belief) under the voluntary and forced choice conditions to evaluate if the observed facilitatory effect correlated with these characteristics.

2. Methods

2.1. Participants

Seventy-two university students participated in Experiment 1 (42

females, 18–28 years old, M = 21.1, SD = 2.4). They were randomly divided into three groups of the same size (n = 24), with one group assigned to Experiment 1A (14 females, 18–26 years old, M = 21.1, SD =2.4), another group to Experiment 1B (13 females, 18–28 years old, M =21.5, SD = 2.7), and the third group to Experiment 1C (15 females, 18–28 years old, M = 20.6, SD = 2.6). The sample size (n = 24) in each experiment was determined by a prior power analysis for paired t-test (two-tailed, $\alpha = 0.05$, power = 80%, and d = 0.61) using G*Power 3.1 (Faul, Erdfelder, Lang, & Buchner, 2007). The effect size (d = 0.61) was obtained from a pilot experiment (see *Pilot Experiment* in *Supplementary* Materials). Another group of 27 university students participated in Experiment 2 (19 females, 18–25 years old, M = 20.9, SD = 1.9). We recruited more participants for this experiment out of fear that some participants would withdraw from the study due to longer testing time. A new group of 24 university students took part in Experiment 3, one participant was excluded from data analysis due to low accuracy (< 3SD below the group mean), thus, 23 participants (11 females, 18-26 years old, M = 21.9, SD = 2.4) were included. A new group of 24 university students took part in Experiment 4 (18 females, 18–28 years old, M =21.5, SD = 3.0). At last, a new group of 36 university students took part in Experiment 5 (20 females, 18–26 years old, M = 20.7, SD = 2.3). We recruited more participants for Experiment 5 because we planned to conduct correlation analyses and more participants would be desirable.

All participants were right-handed and had normal or corrected-tonormal vision and normal color vision. None of them reported a history of neurological or psychiatric disorders. This study was performed in accordance with the Declaration of Helsinki and was approved by the Committee on Human Research Protection, East China Normal University, and by the Committee for Protecting Human and Animal Subjects, School of Psychological and Cognitive Sciences, Peking University. Informed consent was obtained from each of the participants before the experiment. All participants received monetary compensation for taking part in the experiment.

2.2. Stimuli and procedure

Participants were seated 70 cm away from a monitor (44×33 cm, refresh rate: 100 Hz, resolution: 1024×768 pixels) connected to a PC with their head positioned on a chin-rest in a dimly-lighted and sound-attenuated room. Experiments were run with Psychophysics Toolbox (Brainard, 1997, http://www.psychtoolbox.org/) on Matlab. The trial structure is shown in Fig. 1. All experiments consisted of two conditions (i.e., the voluntary and forced choice conditions, see the top-left and middle-left panels of Fig. 1) except for Experiment 4, where a third condition was added (i.e., the no choice condition, see the bottom-left panel of Fig. 1), which will be described later.

2.2.1. Experiment 1: Confirmed (1A), unrevealed (1B), and defeated (1C) choice-outcome causation

Each trial consisted of three successive phases: cue phase, choice phase, and task phase. In the cue phase, a small white dot $(0.7^{\circ} \times 0.7^{\circ})$ was presented on the black screen as the central fixation for 0.8-1.2 s. Then a central dot $(1.6^{\circ} \times 1.6^{\circ})$ either in cyan or yellow was presented for 1 s to indicate whether the upcoming choice was voluntary or forced. The association between different colors (cyan or yellow) and different types of choice (voluntary or forced) was counterbalanced across participants.

In the choice phase, after the central fixation presented for 0.5–0.8 s, a pair of two pictures (each $5.3^{\circ} \times 5.3^{\circ}$) was presented 4.9° left and right to the center of the screen, waiting for a button press of choosing. In the voluntary choice condition, participants could freely choose a picture by pressing "D" (left picture) or "F" (right picture) using the middle or index finger on the left hand. The chosen picture was then marked with a grey frame after the button press. In the forced choice condition, however, one of the two pictures was randomly selected and marked with a grey frame, and participants had to choose the marked picture via a button press. Note that the two pictures would be first presented for a pre-defined varying time interval (T_{interval}) until one of the two pictures was marked by the frame. This was to balance the exposure times to the picture options between the voluntary and forced choice conditions (for details see Pilot Experiment in Supplementary Materials). After the button press, the two pictures were presented together with the grey frame for another 1 s in both conditions.

The cue phase and the choice phase were kept the same for Experiment 1A, 1B, and 1C. These three experiments differed only in the task phase. For Experiment 1A, after the central fixation lasted for 0.5–0.8 s, the *chosen* picture (11.4° \times 11.4°) was presented at the center of the screen for 1 s. For Experiment 1B, no picture was presented, and the central fixation was presented for 1 s. For Experiment 1C, either the *chosen or unchosen* picture was presented with equal probability (i.e., 50%) for 1 s after the 0.5–0.8 s central fixation (these settings were explicitly told to participants). Then a visual search array consisting of six grey items (one diamond among five circles or one circle among five diamonds, each 2.5° \times 2.5°) was presented equidistantly along an imaginary circle (4.9° radius). A white line segment (length 1.6°, either horizontal or vertical) was presented inside of each item. This search array was presented on the top of the background picture (or the blank

screen) and remained on the screen for 1.5 s until a button press was given. Participants were asked to find the unique shape and indicate the orientation of the line segment inside that shape by pressing "J" or "K" using the index or middle finger on the right hand. The mapping between the keys ("J" or "K") and the two orientations (horizontal or vertical) was counterbalanced across participants. Participants were informed to respond within the 1.5 s as quickly and accurately as possible. Feedback, "Too slow!", was presented for 0.5 s if no response was given within the 1.5 s.

In each experiment in Experiment 1, there were 120 trials for each of the two choice conditions (voluntary vs. forced), resulting in 240 trials in total, which were intermixed and divided into 5 blocks (48 trials each). The two conditions were distributed with equal probability in each block. Before the formal experiment, participants were provided with 48 practice trials which only included the task phase where no background picture was presented. Participants were required to repeat the practice trials if the accuracy was below 75%. Then participants were provided with 10 example trials with all three phases.

A total of 250 pictures of outdoor houses or indoor furnishings in black and white were used as the choice options, with 240 pictures for the formal experiment and 10 pictures for the example trials. For each participant, the 240 pictures were randomly divided into 120 pairs without repetition. The same 120 pairs were presented as options in the choice phase of both conditions, with each pair appearing only once in each condition.

2.2.2. Experiment 2: Confirmed, unrevealed, and defeated choice-outcome causation in a within-subject design

The stimuli and procedure of Experiment 2 were the same as Experiment 1, except that Experiment 2 had a within-subject design. All participants in Experiment 2 completed the three experiments in Experiment 1 on three separate days. The order of the three experiments was counterbalanced across participants.

2.2.3. Experiment 3: Defeated choice-outcome causation with a predictable outcome

The stimuli and procedure of Experiment 3 were the same as Experiment 1A, except that the background in the task phase during the whole experiment was always the same picture that had never been presented in the choice phase.

2.2.4. Experiment 4: Confirmed choice-outcome causation with a baseline condition

The stimuli and procedure of Experiment 4 were the same as Experiment 1A with the following exceptions. We added a third condition (i.e., no choice condition) to the voluntary and the forced choice conditions. Specifically, in this condition, a dot in a color different from the other two conditions (e.g., pink) was presented to indicate the no choice condition in the upcoming trial (the mapping between the three colors and the three choice conditions were counterbalanced across participants). In the choice phase of the no choice condition, only one picture with a marked frame was presented left or right to the center of the screen, and participants were asked to indicate the location of the picture by pressing "D" (if the picture was on the left) or "F" (if the picture was on the right). The task phase was the same as the voluntary and forced choice conditions. There were 96 trials for each of the three conditions (288 trials in total), which were intermixed and divided into 8 blocks (36 trials each). There were 192 pictures (i.e., 96 pairs) in Experiment 4. All the pictures shown in the no choice condition were the same as the chosen pictures in the forced choice condition.

2.2.5. Experiment 5: Confirmed choice-outcome causation with unfulfilled choices

The stimuli and procedure of Experiment 5 were the same as Experiment 1A, except that the background picture in the task phase was the *unchosen* picture. Moreover, after finishing the computer task,

participants were asked to complete a series of subjective rating questions (7-points Likert), including (1) Control belief: "To what extent do you feel that the background of the search task could be controlled by yourself when you/the computer chose a picture?". (2) Happiness: "How happy do you feel in the search task when you/the computer chose a picture?". (3) Preference: "How much do you like the search task when you/the computer chose a picture?". (4) Difficulty: "How difficult do you feel the search task is when you/the computer chose a picture?"

2.3. Statistical analyses

For each participant in each experiment, omissions (i.e., no response was given within 1.5 s after the onset of the search array, which was regarded as "incorrect"), trials with incorrect response in the visual search task, and trials with RTs (including RTs of visual search in the task phase and RTs of choice in the choice phase) below 100 ms or beyond 3SD above or below the mean RT in each condition were excluded from RT analysis. The mean RT was then calculated based on the remaining trials for the visual search task in each condition. Accuracy was calculated as the proportion of correct trials in all trials. Statistical analysis was performed on both RTs and the accuracies of the visual search task. In the case where a null hypothesis was accepted under a non-significant effect of the t-test, we calculated the Bayesian Factor, BF₀₁ (Wagenmakers et al., 2018), using JASP (Wagenmakers et al., 2018) to quantify the extent to which the null hypothesis was supported.

3. Results

Table 1 summarizes the main RT results of all experiments. Results concerning response accuracy in visual search, which showed no effect of experimental manipulation, are shown in Table S1 in Supplementary Materials.

3.1. Experiment 1: Confirmed (1A), unrevealed (1B), and defeated (1C) choice-outcome causation

In Experiment 1A where the background of the visual search task was always the chosen picture (i.e., the outcome could be controlled by the choice, Fig. 1A), participants responded faster in the search task after a voluntary choice than after a forced choice (Table 1), t (23) = 5.69, p < .001, d = 1.16, demonstrating improved performance after a voluntary choice when choice-outcome causation is confirmed. Moreover, we

provided the same pairs of pictures in the two conditions and sorted trials according to whether the chosen pictures were the same or different in the conditions (see Methods for details and Table S2 for the trial proportions). The 2 (Choice Type: voluntary vs. forced) \times 2 (Chosen Picture: same vs. different) repeated-measures ANOVA on RTs of the search task showed that neither the main effect of Chosen Picture, F $(1,23) = 1.50, p = .233, \eta_p^2 = 0.06, \text{ nor the interaction}, F(1,23) = 0.33,$ p = .574, $\eta_D^2 = 0.01$, reached significance, that is, the improved performance after a voluntary choice was observed regardless of whether the chosen pictures in the voluntary choice condition was the same as or different from the chosen pictures in the forced choice condition (Fig. 2A), suggesting that the improved performance was not due to the difference in background pictures between the two conditions.

In Experiment 1B where no picture was presented as the search background (i.e., no outcome after a choice, Fig. 1B), participants were still faster in the search task after a voluntary choice than after a forced choice (Table 1), t (23) = 5.94, p < .001, d = 1.21, suggesting improved performance after a voluntary choice even when the choice-outcome relation was unrevealed. As in Experiment 1A, the improved search performance after a voluntary choice could not be due to the difference in chosen pictures between conditions (Fig. 2B, neither the main effect of Chosen Picture, F(1, 23) = 1.68, p = .208, $\eta_p^2 = 0.07$, nor the interaction, F(1, 23) = 1.04, p = .318, $\eta_p^2 = 0.04$, reached significance).

In Experiment 1C where the background picture could be either the chosen or unchosen picture (i.e., the outcome could not be controlled by the choice, Fig. 1C), the RTs of visual search did not differ between the voluntary and forced choice conditions (Table 1), t(23) = 0.09, p = .930. This null effect was confirmed by the $BF_{01} = 4.64$, suggesting that the null hypothesis was 4.64 times more likely to be true than the alternative hypothesis. Moreover, to examine if the improved search performance occurred only when the chosen picture was presented as the background, a 2 (Choice Type: voluntary vs. forced) × 2 (Background Picture: chosen vs. unchosen) repeated-measures ANOVA was conducted on the RTs, which showed that neither the main effect of the Background Picture, F(1, 23) = 1.67, p = .209, $\eta_p^2 = 0.07$, nor the interaction, F(1, 23) = 0.0723) = 0.12, p = .736, $\eta_p^2 = 0.01$, reached significance, that is, the lack of improved performance was robust, regardless of whether the displayed background was the chosen or unchosen picture (Fig. 2C). These results suggested that when the outcome turned out to be unrelated to the choice (i.e., choice-outcome causation is defeated), making a voluntary choice has no impact on the following performance compared to making a forced choice.

It is clear from the above results that whether a voluntary choice

Table 1 A summary of experimental conditions and reaction time (RT) results in visual search, with standard deviations in parentheses.

| Experiment | Background of visual search | Choice-outcome relation | RTs in visual search (ms) | | | |
|---------------|--|-------------------------|----------------------------|-------------------------|---------------------|---|
| | | | Voluntary choice condition | Forced choice condition | No choice condition | Facilitatory effect of voluntary choice |
| Experiment 1A | Chosen picture | Confirmed | 880 (81) | 903 (83) | / | 23 (20)*** |
| Experiment 1B | None | Unrevealed | 869 (104) | 893 (100) | / | 24 (20)*** |
| Experiment 1C | Either chosen or unchosen picture | Defeated | 907 (88) | 906 (91) | / | -1 (24) |
| Experiment 2 | 1. Chosen picture | Confirmed | 809 (89) | 815 (83) | / | 6 (15)* |
| | 2. None | Unrevealed | 805 (105) | 819 (105) | / | 14 (21)** |
| | 3. Either chosen or unchosen picture | Defeated | 831 (90) | 832 (90) | / | 1 (24) |
| Experiment 3 | A fixed picture different from options | Defeated | 887 (105) | 893 (105) | / | 6 (25) |
| Experiment 4 | Chosen picture | Confirmed | 862 (98) | 876 (96) | 879 (99) | 14 (25)* |
| Experiment 5 | Unchosen picture | Confirmed | 868 (113) | 879 (114) | / | 11 (25)* |

Note: The facilitatory effect of voluntary choice was calculated by subtracting the RT in the voluntary choice condition from the RT in the forced choice condition.

p < .05.

^{***} p < .01.

p < .001.

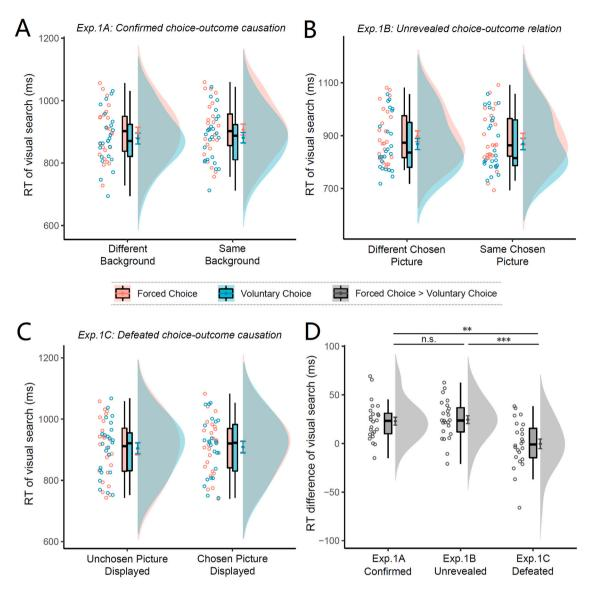


Fig. 2. Control analyses of Experiment 1. (A) The reaction time (RT) of visual search as a function of Choice Type and Chosen Picture in Experiment 1A. The improved search performance in the voluntary choice condition was observed regardless of whether the chosen pictures in the voluntary choice condition were the same as or different from the chosen pictures in the forced choice condition. (B) The RT of visual search as a function of Choice Type and Chosen Picture in Experiment 1B. The same pattern as Experiment 1A was observed in Experiment 1B. (C) The RT of visual search as a function of Choice Type and Background Picture in Experiment 1C. The search performance did not differ between the voluntary and forced choice conditions regardless of whether the background of the visual search was the chosen or unchosen picture. (D) The RT differences between the voluntary choice condition and the forced choice condition in Experiment 1A (confirmed causation), 1B (unrevealed relation), and 1C (defeated causation). ** *p < .01, ** *p < .001, n.s., *p > .05. These raincloud plots combine the illustration of individual data, boxplot, mean with SEM, and data distribution (Allen, Poggiali, Whitaker, Marshall, & Kievit, 2018, https://github.com/RainCloudPlots/RainCloudPlots).

facilitates subsequent performance depends crucially on the choice-outcome relation. To further verify this pattern, we compared the RT difference between the voluntary and forced choice conditions across the three experiments (Fig. 2D). The main effect of experiments was significant, F (2, 69) = 10.12, p < .001, η_p^2 = 0.28. Further pairwise comparisons with Bonferroni correction showed that the facilitatory effects of voluntary choice under confirmed causation (Experiment 1A) and unrevealed relation (Experiment 1B) were larger than the effect under defeated causation (Experiment 1C), all ps < 0.001, whereas there was no difference between the former two experiments, p > .999. Thus, Experiment 1 suggested that making a voluntary choice may improve performance as long as choice-outcome causation is "undefeated".

3.2. Experiment 2: Confirmed, unrevealed, and defeated choice-outcome causation in a within-subject design

In Experiment 2 where we aimed to replicate Experiment 1 with a within-subject design, the 2 (Choice Type: voluntary vs. forced) \times 3 (Choice-outcome Relation: confirmed, unrevealed vs. defeated) repeated-measures ANOVA showed a main effect of Choice Type, F (1, 26) = 7.20, p = .013, η_p^2 = 0.22, with RTs of visual search being generally faster for the voluntary choice condition than for the forced choice condition. The main effect of Choice-outcome Relation was not significant, F (2, 52) = 0.89, p = .419, η_p^2 = 0.03. Importantly, there was a significant interaction effect (Fig. 3A), F (2, 52) = 3.52, P = .037, η_p^2 = 0.12. Planned t-test on simple effects showed that participants responded faster after a voluntary choice than after a forced choice under confirmed causation, t (26) = 2.13, P = .043, d = 0.41, and unrevealed

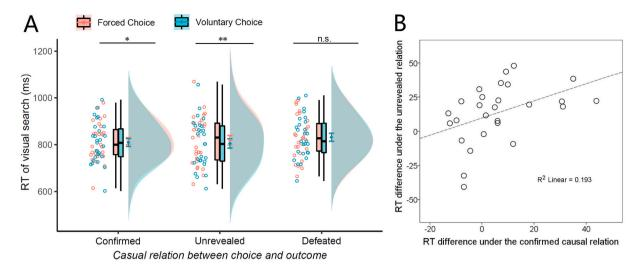


Fig. 3. Results of Experiment 2. (A) The reaction time (RT) of visual search as a function of Choice Type and Choice-outcome Relation. (B) The RT difference between the voluntary and forced choice conditions under confirmed causation positively correlated with the RT difference under unrevealed relation. *p < .05, *p < .01, n. s., p > .05. This raincloud plot combines the illustration of individual data, boxplot, mean with SEM, and data distribution (Allen et al., 2018, https://github.com/RainCloudPlots/RainCloudPlots).

relation, t (26) = 3.31, p = .003, d = 0.64, but not under defeated causation, t (26) = 0.26, p = .795, d = 0.05. The later null effect was also confirmed by the BF₀₁ = 4.75. Thus, the pattern of effects in Experiment 1 with a between-subject design (Fig. 2D) was replicated in Experiment 2 with a within-subject design (Fig. 3A), even though overall the sizes of the effect were reduced in the latter (see Table 1).

A further analysis was conducted to examine the extent to which the facilitatory effect of voluntary choice under confirmed causation correlated, over individuals, with the effect under unrevealed relation (Fig. 3B). The r=0.44, p=.022, suggesting that the facilitatory effect of voluntary choice under these two different choice-outcome relations might share a common component, which affords a belief in controlling the outcome by making voluntary choices.

In addition, to exclude the possible influence of differences in chosen pictures between conditions, we also conducted control analyses similar to those in Experiment 1 for Experiments 2–5 (see *Additional Control Analyses* in *Supplementary Materials*).

$3.3.\,$ Experiment 3: Defeated choice-outcome causation with a predictable outcome

In Experiment 3 where the background picture was a constant picture different from the options (i.e., a predictable but uncontrollable outcome, choice-outcome causation was again defeated, Fig. 1D), participants showed comparable search RTs between the voluntary and forced choice conditions (Table 1), t (22) = 1.26, p = .223, d = 0.26, BF₀₁ = 2.28, ruling out the predictability account (see also Buehner & Humphreys, 2009).

3.4. Experiment 4: Confirmed choice-outcome causation with a baseline condition

In Experiment 4 where a no choice condition was added to serve as a baseline condition (the bottom-left panel of Fig. 1), the repeated-measures ANOVA (Choice Type: voluntary choice, forced choice, vs. no choice) showed a significant main effect, F (2, 46) = 6.47, p = .003, η_p^2 = 0.22. Further pairwise comparisons with Bonferroni correction showed that participants responded faster in the voluntary choice condition than in the forced choice condition (Table 1), p = .025, and the no choice condition, p = .005, whereas the search RTs did not differ between the forced and no choice conditions, p > .999. Therefore, the observed facilitatory effects of voluntary choice cannot be explained by

demotivated performance after a forced choice but by motivated performance after a voluntary choice.

3.5. Experiment 5: Confirmed choice-outcome causation with unfulfilled choices

In Experiment 5 where the background picture was always the unchosen picture (i.e., the actual choice was unfulfilled, but choice-outcome causation was still confirmed, Fig. 1E), we again found that participants responded faster in the search task after a voluntary choice than after a forced choice (Table 1), t (35) = 2.49, p = .018, d = 0.42.

For the analysis of post-experiment reports (Fig. 4A), in the voluntary (vs. forced) choice condition, participants reported stronger belief in controlling the outcome of choice (5.1 vs. 2.6), t (35) = 9.41, p < .001, d = 1.56, as well as higher happiness (4.8 vs. 3.9), t (35) = 3.33, p = .002, d = 0.56, and preference (4.8 vs. 4.1), t (35) = 2.68, p = .011, d = 0.45, for the visual search task, although they did not report a difference in task difficulty between conditions (3.1 vs. 2.9), t (35) = 0.83, p = .414, d = 0.12, BF₀₁ = 4.07.

Moreover, the RT difference between the voluntary and forced choice conditions positively correlated with the rating difference in the control belief (Fig. 4B), $r_1 = 0.348$, p = .038, but not with the rating difference in happiness, $r_2 = -0.070$, p = .687, or preference, $r_3 = 0.010$, p = .952. Direct comparisons between the correlation coefficients (Diedenhofen & Musch, 2015, http://comparingcorrelations.org/) according to Meng et al.'s z (Meng, Rosenthal, & Rubin, 1992) showed that r_1 was significantly larger than r_2 , z = 2.25, p = .025, and was marginally larger than r_3 , z = 1.71, p = .087. Taken together, these results demonstrated again the importance of undefeated choice-outcome causation which affords a belief in controlling the outcome of the choice in enhancing behavioral performance.

3.6. RTs in each block across experiments

To explore the dynamic change of the facilitatory effect by voluntary choice during experiments, we compared RTs between the voluntary and forced choice conditions in each experimental block. To ensure statistical power, we collapsed data from Experiments 1A, 1B, 2, and 5 (n=111) in which a voluntary choice facilitated performance. Note that RTs of Experiment 2 across the condition of confirmed causation and the condition of unrevealed relation were averaged. Experiment 4 was not included because there were 8 blocks in total and a no choice condition

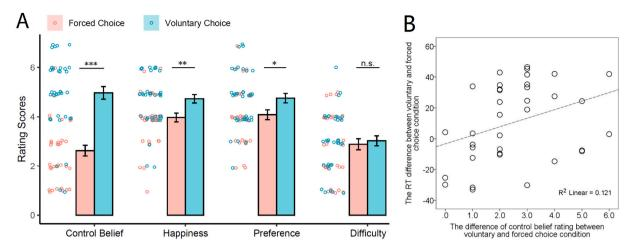


Fig. 4. Results of Experiment 5. (A) Different subjective rating scores (on the x-axis, including the belief in controlling the outcome of the choice, happiness during the task, the preference for the task, and task difficulty) as a function of Choice Type. (B) The RT difference between the voluntary and forced choice conditions positively correlated with the rating difference of control belief between the two conditions. *p < .05, **p < .01, ***p < .001, n.s., p > .05. Error bars denote SEM. Dots denote individual data (jittered for illustration).

was mixed with the other two conditions.

Results showed that the facilitatory effect of voluntary choice increased over experimental blocks, evidenced by the marginally significant interaction between Choice Type (voluntary vs. forced) and Experimental Block (1, 2, 3, 4, vs. 5), F (4, 440) = 2.18, p = .070, η_p^2 = 0.02 (Fig. 5A), and the significant linear increasing trend of the RT difference between the conditions over blocks, F (1,110) = 4.40, p = .038, η_p^2 = 0.04 (Fig. 5B).

3.7. EZ-diffusion model across experiments

To explore the possible mechanism underlying the facilitatory effect of voluntary choice, we applied the EZ-diffusion model (Wagenmakers, van der Maas, & Grasman, 2007), which is a variant of the drift-diffusion model (Ratcliff, 1978; Ratcliff & McKoon, 2008), to obtain the speed of information accumulation (i.e., drift rate, ν), response criterion (i.e., boundary separation, a), and the time spent on processes that are not directly involved in discriminating between response alternatives, such as motor execution (i.e., non-decision time, T_{er}), during visual search. The advantage of using the EZ-diffusion model is that it can be applied to data-sparse situations but still holds power to detect experimental

effects (van Ravenzwaaij, Donkin, & Vandekerckhove, 2017; Wagenmakers et al., 2007).

Specifically, for each participant, the mean reaction time of correct responses (i.e., MRT), the variance of correct responses (i.e., VRT), and the proportion of correct responses (i.e., P_c) in the visual search task were calculated as the input for the EZ-diffusion model. As the output, the model generates values of ν , a, and T_{er} without the complicated parameter-fitting exercise (Wagenmakers et al., 2007, the codes of the current study can be accessed at https://osf.io/jx93g/). The parameters were respectively obtained for the voluntary and forced choice conditions.

Again, to ensure statistical power, we collapsed data from Experiments 1A, 1B, (part of) 2, and 5 (i.e., confirmed/unrevealed choice-outcome relation, n=111) where the facilitatory effect by voluntary choice was observed (as described above) and collapsed data from Experiment 1C, (part of) 2, and 3 (i.e., defeated choice-outcome causation, n=74) where the facilitatory effect was not observed.

For the drift rate ν (Fig. 6A), the 2 (Choice Type: voluntary vs. forced) \times 2 (Experiment Group: confirmed/unrevealed vs. defeated) mixed-measures ANOVA showed no significant main effect or interaction, all Fs (1, 183) < 1, ps > 0.436.

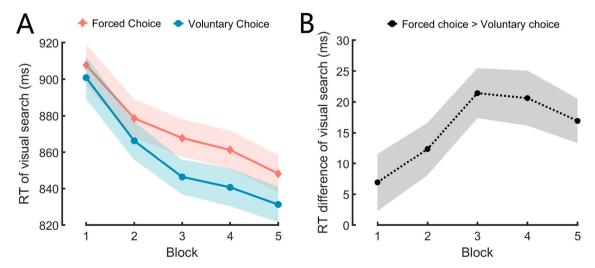


Fig. 5. Dynamic change of the facilitatory effect of voluntary choice. Data were collapsed over Experiment 1A, 1B, 2, and 5. (A) The reaction times (RTs) of visual search as a function of Choice Type (voluntary, forced) and Experimental Block (1, 2, 3, 4, 5). (B) The RT difference between the voluntary and forced choice conditions as a function of Experimental Block. Shadows denote SEM. For raincloud plots, see Fig. S1 in *Supplementary Materials*.

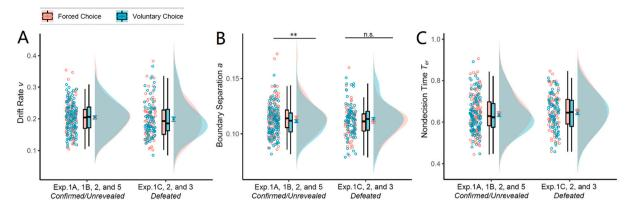


Fig. 6. Parameters of the EZ-diffusion model are shown as a function of Choice Type and Experiment Group. (A) Drift rate ν . (B) boundary separation a. (C) Nondecision time T_{er} . **p < .01, n.s., p > .05. These raincloud plots combine the illustration of individual data, boxplot, mean with SEM, and data distribution (Allen et al., 2018, https://github.com/RainCloudPlots/RainCloudPlots).

For the boundary separation a (Fig. 6B), the 2×2 mixed-measures ANOVA showed no significant main effect, all Fs (1, 183) < 1, ps > 0.449, but a significant interaction between Choice Type and Experiment Group, F (1, 183) = 8.37, p = .004, η_p^2 = 0.04. Planned t-tests on simple effects showed that in the experiments with confirmed/unrevealed relations, the a was significantly lower in the voluntary choice condition than in the forced choice condition (0.1114 vs. 0.1145), t (110) = 2.77, p = .007, d = 0.26; whereas in the experiments with defeated causation, the difference was not significant (0.1128 vs. 0.1110), t (73) = 1.47, p = .145, d = 0.17, BF₀₁ = 2.72.

For the non-decision time T_{er} (Fig. 6C), the 2 × 2 mixed-measures ANOVA showed only a significant main effect of Choice Type, F (1, 183) = 12.88, p < .001, η_p^2 = 0.07, indicating that the T_{er} was generally shorter in the voluntary choice condition than in the forced choice condition (0.6394 s vs. 0.6460 s). The main effect of Experiment Group and the interaction were not significant, all Fs (1, 183) < 1, Ps > 0.420.

4. Discussion

In a series of experiments, we demonstrated that relative to making a forced choice, making a voluntary choice between two pictures improved subsequent visual search performance (shorter RT). This effect, however, was present only when choice-outcome causation was confirmed (Experiments 1A, 2, 4, and 5), or at least not undermined (i.e., unrevealed choice-outcome relation, Experiments 1B and 2), but was absent when choice-outcome causation was defeated (Experiments 1C, 2 and 3). These findings demonstrated that making a (task-irrelevant) voluntary choice motivates subsequent behavior, and this effect is restricted to *undefeated* choice-outcome causation.

Moreover, individuals who showed a larger improvement through voluntary choice under confirmed causation also showed a larger improvement under unrevealed relation (Experiment 2); they also reported a higher belief in controlling the background picture of the visual search (Experiment 5). These results suggested that the facilitatory effect of voluntary choice on different situations may be related to a common component – the belief in controlling the outcome of the voluntary choice, which is afforded by undefeated choice-outcome causation. The fact that the magnitude of improvement through voluntary choice increased as a function of visual search blocks could be construed as a consequence of the build-up overtime of the belief in controlling the choice outcome.

Furthermore, we tested alternative accounts in explaining the facilitatory effect. First, we excluded the predictability of the outcome as an explanation by showing that the facilitatory effect was absent when the outcome of the choice is predictable but uncontrollable by the choice (i. e., defeated choice-outcome causation, Experiment 3). Second, we demonstrated that the performance difference was due to improved

performance through voluntary choice, but not impaired performance through forced choice (Experiment 4).

At last, relying on the EZ-diffusion model, we examined the mechanism underlying the facilitatory effect. The response criterion in the visual search task was more liberal (lower boundary separation a) after a voluntary choice than after a forced choice when choice-outcome causation was undefeated, but this effect was absent when choice-outcome causation was defeated. On the other hand, the execution of response in the visual search task was generally faster (shorter non-decision time T_{er}) after a voluntary choice than a forced choice, regardless of the choice-outcome relation.

4.1. The facilitatory effect of voluntary choice and belief in control

The facilitatory effect of a task-irrelevant voluntary choice on subsequent task performance may reflect an improvement in motivation caused by making a voluntary choice (i.e., a pure expression of volition) regardless of the options. This is in line with the view that voluntarily making choices is a basic psychological need (Deci & Ryan, 1985; Leotti et al., 2010). It has been shown that providing opportunities to make voluntary choices improves intrinsic motivation (Patall et al., 2008), and the anticipation of a voluntary choice activates reward-related brain areas (e.g., striatum) (Leotti & Delgado, 2011, 2014; Murayama et al., 2015; Murty et al., 2015). Making a voluntary choice may be an inherent reward in the human brain (Leotti & Delgado, 2011), facilitating behavioral performance within a certain temporal window, which may be a performance-enhancing effect of phasic dopamine associated with instrumental actions (Redgrave, Prescott, & Gurney, 1999).

Importantly, this motivated performance through voluntary choice was restricted to "undefeated" choice-outcome causation scenarios, that is, the performance-enhancing benefit is confined to conditions where the voluntary choice is believed to make a difference to the unfolding of subsequent events, demonstrating the importance of the belief in controlling the environment by making a voluntary choice. This belief may be strengthened due to repeated confirmation of choice-outcome causation, leading to increased magnitude of the improvement by voluntary choice over time. Our findings are reminiscent of studies on the sense of agency which refers to the experience of controlling one's own action and the course of events in the outside world (Haggard, 2017, 2019). It has been shown that the sense of agency is stronger when the action is voluntary than when it is forced (Barlas, Hockley, & Obhi, 2018; Caspar, Christensen, Cleeremans, & Haggard, 2016). Crucially, the strength of the sense of agency depends on the extent to which the outcome is believed to be caused by the action (Desantis et al., 2011; Dogge et al., 2012). Our findings are also consistent with the controlbased response selection framework which proposes that controlindividuals' information modulates motivation relevant

determining whether a perceptual event is an outcome of one's actions or not (Eitam et al., 2013; Karsh et al., 2016; Karsh & Eitam, 2015). Moreover, the feeling of determining the outcome by taking voluntary actions may be interpreted as the experience of "free will" (Baumeister, 2008), and inducing disbelief in free will attenuate motor responses to a voluntary action (Rigoni et al., 2011) and reduce behavioral adjustments after a performance error (Rigoni, Wilquin, Brass, & Burle, 2013). The converging evidence suggests that the belief in control serves as a building block of human volition (Wegner & Wheatley, 1999).

4.2. Unrevealed and defeated choice-outcome relation and belief in control

On the surface, a voluntary choice that is not followed by an immediate outcome (e.g., the "no background picture" situation in Experiment 1B, which we termed as "unrevealed choice-outcome relation") is quite similar to a voluntary choice that is followed by a predictable, but uncontrollable outcome (e.g., a constant picture that was different from preceding optional pictures in Experiment 3, which we termed as "defeated choice-outcome causation"). However, the subsequent task performance is facilitated by the voluntary choice in the former situation, not in the latter. The key difference between these two situations is whether an immediate outcome related to the preceding choice is explicitly provided (i.e., whether a picture is displayed after choosing between pictures).

The facilitated performance by voluntary choices under unrevealed relation might occur as a result of the illusion of control which refers to the fact that individuals tend to believe that their voluntary actions always have an intended influence on the outcome, despite the uncontrollable nature of the situation (Langer, 1975; Thompson, Armstrong, & Thomas, 1998). Similarly, individuals could still experience a sense of agency even when a voluntary action was not followed by an effect (Moore et al., 2009; Moore & Haggard, 2008). The improved performance by a voluntary choice in the absence of outcome was also observed in another study where the cost of switching between different trials (relative to repeated trials) was lower when the target of visual search could be freely chosen from two alternatives than when the search target was imposed (Ort, Fahrenfort, & Olivers, 2017). It is possible that the belief in control can be (implicitly) present even when the outcome of the choice is not seen, reflecting a default assumption that one's choice makes a difference to external events, i.e., agency, which is the normal experience of healthy adults (Haggard, 2017). In real life, people often make a choice while expecting the potential outcome in a "deterministic" way - they tend to believe that there is a causal relation between their choice and the desired outcome. When individuals have made a choice, they will explicitly or implicitly "seek" the outcome of that choice and behave in a motivated way as if they can control the unseen outcome, which might be an important evolutionary surviving strategy for humans in a world full of uncertainties.

The explicitly shown outcome (e.g., a background picture), which is closely related to the preceding choice (e.g., choosing a picture), may lead individuals to build a causal relation between the choice and that outcome (Desantis et al., 2011; Dogge et al., 2012; Moore & Haggard, 2008). If this outcome, however, is constant and different from preceding options (Experiment 3), or randomly presented (Experiment 1C), the assumed casual relation between the choice and the outcome would be defeated, leading to disbelief in controlling the outcome through the choice, and hence, the absence of enhanced performance through voluntary choice. It should be noted that in Experiment 1C where the chosen or unchosen picture was randomly presented, the attempt at choice in a specific trial could be either successful (i.e., the chosen picture was displayed) or failed (i.e., the unchosen picture was displayed). However, the term "defeated" was not used to describe the failed choice, but the failed belief of "fully controlling the outcome by making a choice". In the case of a defeated belief, the improvement by voluntary choice was absent regardless of whether the choice in a single trial was successful or failed. This evidence, together with the case of Experiment 5 (i.e., the attempt at choice was always failed, but the improvement by voluntary choice was observed), again highlights the importance of *believed* choice-outcome causation (i.e., belief in control) in the facilitatory effect by voluntary choice. Once the outcome is believed to have nothing to do with the choice (i.e., choice-outcome causation is defeated), it is inadequate in motivating behavior even when the outcome may be "occasionally" consistent with the choice.

These findings were consistent with models of maladaptive behaviors such as learned helplessness and depression (Huys & Dayan, 2009; Mineka & Hendersen, 1985). Individuals with a history of exposure to uncontrollable aversive events display feelings of helplessness and a lack of motivation to take action in a new environment (Mineka & Hendersen, 1985). Similarly, negative emotional states (e.g., fear and anger) associated with loss of control would decrease the sense of agency (Christensen, Di Costa, Beck, & Haggard, 2019). Computational modeling suggests that the action-outcome contingencies are derived to predict the extent to which the environment can be controlled, and depressive behaviors result from a mismatch between the derived prediction and the new environment's contingencies (Huys & Dayan, 2009). On this ground, a voluntary choice that cannot control the outcome may lead to a "transient learned helplessness or depression" that makes individuals feel a loss of control. In other words, making voluntary choices to achieve yearning outcomes enables a feeling of control and healthy functioning.

4.3. Two possible routes to the facilitatory effect of voluntary choice

According to the EZ-diffusion modeling, the facilitatory effect of voluntary choice may arise out of two possible routes - the facilitation of the belief in control, and the facilitation of the act of making a voluntary choice itself. On the one hand, making a voluntary choice that is believed to control the (unrevealed) outcome may lead to a more liberal response criterion (lower boundary separation a) in the subsequent task compared to making a forced choice; however, making a voluntary choice that could not control the outcome did not change the response criterion. These results are reminiscent of findings that a voluntary choice may act as an inherent reward (Leotti & Delgado, 2011, 2014; Murayama et al., 2015; Murty et al., 2015) and reward-related incentives may lead to a more liberal response criterion than non-reward incentives (Bowen, Marchesi, & Kensinger, 2020; Luo, Kang, Guo, Yu, & Zhou, 2020). Depressive individuals did not show this reward-related change of response criterion (Henriques & Glowacki, 1994) but showed a less liberal response criterion compared to non-depressive individuals (Lawlor et al., 2020), supporting our suggestion that a "transient learned helplessness or depression" occurred when the outcome could not be controlled by a voluntary choice. It is possible that undefeated choice-outcome causation ensures a belief in controlling the outside environment and renders the voluntary choice equivalent to a "reward" (i.e., gaining control) (see also Eitam et al., 2013; Karsh et al., 2016). This reward-like motivation is carried over into the subsequent cognitive task, biasing the response criterion.

On the other hand, the act of making a voluntary choice may generally facilitate the subsequent action execution regardless of the outcome, as indicated by the generally shorter non-decision time after a voluntary choice than a forced choice. This general facilitation in action execution is often overlooked in previous studies, which may be related to the stronger activation of the motor system in the brain (e.g., the supplementary motor area) by the self-generated action (e.g., a voluntary choice) compared with the stimulus-guided action (e.g., a forced choice) (Cunnington, Windischberger, Deecke, & Moser, 2002; Deiber, Honda, Ibañez, Sadato, & Hallett, 1999). As a result, the activation of the motor system after making a voluntary choice is carried over into the subsequent cognitive task, facilitating the processing of response execution.

4.4. Implications of the current study

Using the visual search task as an example, the current study closely investigated the conditions where performance is influenced by (even task-irrelevant) voluntary choices. In real-world scenarios, making a voluntary choice is an easy way to gain control and improve performance in the subsequent task, such as having students voluntarily choose their homework to facilitate academic performance (Patall et al., 2010), and having motor learners freely choose the practice context to benefit their motor learning (Sanli et al., 2013). This facilitatory effect of voluntary choice becomes especially valuable and promising since even making a task-irrelevant voluntary choice matters (e.g., the present study, see also Lewthwaite et al., 2015; Murayama et al., 2015). Individuals' performance may be improved even when they are nudged through a subtle, irrelevant voluntary choice. The current findings further suggest that the facilitation is conditional - the belief in controlling the outcome of the choice has to be (either explicitly or implicitly) held, and an uncontrollable outcome after the choice should

Apart from the broad implications for designing task structures to motivate people and enhance task performance in real life, our findings may be inspiring for a reconciliation of the philosophical debate concerning free will and causal determinism – free will only matters in causally deterministic scenarios. Humans need free will (e.g., to make a voluntary choice based on their own will) to ensure the well-functioning of motivation and mental health, and humans also need at least local causal determinism (e.g., a causal relation between their choice and the outcome of their choice) to ensure the successful functioning of the psychological apparatus of volition itself. It is possible that belief in free will reflects a functionally successful, and therefore positively-selected, performance-enhancing by-product of endogenous choice.

4.5. Limitations of the current study

To test how the motivational effects are affected by the controllability of the outcome, here we restricted the experimental design to a neutral, task-irrelevant choice such that the observed effects could be attributed to the relation between the choice and the outcome. In real life, however, choices are often made for a specific purpose (e.g., gaining more monetary rewards). That is, in a more ecological situation, a voluntary choice may be motivated by a combination of internal (e.g., the motivation to make a voluntary choice) and external (e.g., the motivation to gain reward) factors. It has been shown that making a choice decision is not only driven by its rewarding outcome, but also by the value of the voluntary choice itself (Chambon et al., 2020; Cockburn, Collins, & Frank, 2014; Peterson, Lotz, Halgren, Sejnowski, & Poizner, 2011). Moreover, it has been suggested that making voluntary choices may act as an inherent reward in the human brain (Leotti & Delgado, 2011). It is for future studies to investigate how the "inherent reward" (e.g., voluntary choice) and the "external reward" (e.g., gaining money) are combined to motivate behavior in a voluntary action that can lead directly to a rewarding outcome.

The choice-outcome relation was fixed throughout a specific experiment in the current study. In the ecological world, however, the choice-outcome relation often changes and has to be updated based on the action-outcome contingency (Chambon et al., 2020; Cockburn et al., 2014; Peterson et al., 2011). Thus, the belief in controlling the outcome by making choices may emerge or be strengthened/weakened over a learning process. This was evidenced by our results that the magnitude of the facilitatory effect increased along with the increasing of blocks. It is worthy to examine how a changeable choice-outcome relation affects subsequent performance and how the belief in control is dynamically formed.

4.6. Conclusion

The present study revealed that making a (task-irrelevant) voluntary choice facilitates subsequent behavioral performance. This facilitation is restricted to undefeated choice-outcome causation which affords a belief in controlling the outcome of the choice. Our findings demonstrate the scope of the impact of human volition and suggest that only providing the opportunity of free choice or just making an act of free choice is insufficient to motivate subsequent behavior. Humans not only need to exercise volition to get motivated and ensure mental health but also need their volition to have causally determining effects on the outcome events to ensure the successful functioning of the psychological apparatus of volition itself.

Data availability

All data, codes, and materials can be accessed at https://osf. io/jx93g/

CRediT authorship contribution statement

Xiaoxiao Luo: Conceptualization, Methodology, Software, Formal analysis, Investigation, Writing – original draft, Visualization. Lihui Wang: Conceptualization, Methodology, Formal analysis, Writing – original draft, Writing – review & editing. Xiaolin Zhou: Conceptualization, Methodology, Writing – review & editing, Resources, Supervision.

Declaration of Competing Interest

None.

Acknowledgments

We thank Prof. Patrick Haggard and Dr. Yiwen Zhan for their constructive comments and suggestions. We also thank Ziyun Wu for help in collecting the data of Experiment 1B, and Yihong Bao for help in proofreading.

This study was supported by the National Natural Science Foundation of China (31861133012) and by the China Postdoctoral Science Foundation (2020M681216). L.W. is supported by the National Natural Science Foundation of China (32000779) and the Shanghai Sailing Program (20YF1422100).

Appendix A. Supplementary data

Supplementary data to this article can be found online at https://doi.org/10.1016/j.cognition.2022.105108.

References

Allen, M., Poggiali, D., Whitaker, K., Marshall, T. R., & Kievit, R. (2018). Raincloud plots: A multi-platform tool for robust data visualization. *PeerJ Preprints*, 6, e27137v1. https://doi.org/10.7287/peerj.preprints.27137v1

Bandura, A., & Wood, R. (1989). Effect of perceived controllability and performance standards on self-regulation of complex decision making. *Journal of Personality and Social Psychology*, 56(5), 805–814. https://doi.org/10.1037//0022-3514.56.5.805

Barlas, Z., Hockley, W. E., & Obhi, S. S. (2018). Effects of free choice and outcome valence on the sense of agency: Evidence from measures of intentional binding and feelings of control. Experimental Brain Research, 236, 129–139. https://doi.org/10.1007/s00221.017-5112-3

Baumeister, R. F. (2008). Free will in scientific psychology. Perspectives on Psychological Science, 3(1), 14–19. https://doi.org/10.1111/j.1745-6916.2008.00057.x

Bowen, H. J., Marchesi, M. L., & Kensinger, E. A. (2020). Reward motivation influences response bias on a recognition memory task. *Cognition*, 203, Article 104337. https://doi.org/10.1016/j.cognition.2020.104337

Brainard, D. H. (1997). The psychophysics toolbox. Spatial Vision, 10(4), 433–436. https://doi.org/10.1163/156856897x00357

Buehner, M. J., & Humphreys, G. R. (2009). Causal binding of actions to their effects. Psychological Science, 20(10), 1221–1228. https://doi.org/10.2307/40575171

- Caspar, E. A., Christensen, J. F., Cleeremans, A., & Haggard, P. (2016). Coercion changes the sense of agency in the human brain. Current Biology, 26, 585–592. https://doi. org/10.1016/j.cub.2015.12.067
- Chambon, V., Théro, H., Vidal, M., Vandendriessche, H., Haggard, P., & Palminteri, S. (2020). Information about action outcomes differentially affects learning from self-determined versus imposed choices. *Nature Human Behaviour*, 4, 1067–1079. https://doi.org/10.1038/s41562-020-0919-5
- Christensen, J. F., Di Costa, S., Beck, B., & Haggard, P. (2019). I just lost it! Fear and anger reduce the sense of agency: A study using intentional binding. *Experimental Brain Research*, 237(5), 1205–1212. https://doi.org/10.1007/s00221-018-5461-6
- Cockburn, J., Collins, A. G. E., & Frank, M. J. (2014). A reinforcement learning mechanism responsible for the valuation of free choice. *Neuron*, 83, 551–557. https://doi.org/10.1016/j.neuron.2014.06.035
- Cunnington, R., Windischberger, C., Deecke, L., & Moser, E. (2002). The preparation and execution of self-initiated and externally-triggered movement: A study of eventrelated fMRI. *NeuroImage*, 15(2), 373–385. https://doi.org/10.1006/ pimg.2001.0076
- Deci, E. L., & Ryan, R. M. (1985). Intrinsic motivation and self-determination in human behavior. New York: Springer Science+Business Media.
- Deiber, M., Honda, M., Ibañez, V., Sadato, N., & Hallett, M. (1999). Mesial motor areas in self-initiated versus externally triggered movements examined with fMRI: Effect of movement type and rate. *Journal of Neurophysiology*, 81(6), 3065–3077. https://doi. org/10.1152/in.1999.81.6.3065
- Desantis, A., Roussel, C., & Waszak, F. (2011). On the influence of causal beliefs on the feeling of agency. Consciousness and Cognition, 20, 1211–1220. https://doi.org/ 10.1016/j.concog.2011.02.012
- Diedenhofen, B., & Musch, J. (2015). Cocor: A comprehensive solution for the statistical comparison of correlations. *PLoS One*, 10(4), Article e121945. https://doi.org/ 10.1371/journal.pone.0121945
- Dogge, M., Schaap, M., Custers, R., Wegner, D. M., & Aarts, H. (2012). When moving without volition: Implied self-causation enhances binding strength between involuntary actions and effects. Consciousness and Cognition, 21(1), 501–506. https:// doi.org/10.1016/j.concog.2011.10.014
- Eitam, B., Kennedy, P. M., & Higgins, E. T. (2013). Motivation from control. *Experimental Brain Research*, 229(3), 475–484. https://doi.org/10.1007/s00221-012-3370-7
- Elsner, B., & Hommel, B. (2004). Contiguity and contingency in action-effect learning. Psychological Research, 68, 138–154. https://doi.org/10.1007/s00426-003-0151-8
- Faul, F., Erdfelder, E., Lang, A., & Buchner, A. (2007). G*power 3: A flexible statistical power analysis program for the social, behavioral, and biomedical sciences. Behavior Research Methods, 39, 175–191. https://doi.org/10.3758/BF03193146
- Haggard, P. (2017). Sense of agency in the human brain. Nature Reviews Neuroscience, 18 (4), 196–207. https://doi.org/10.1038/nrn.2017.14
- Haggard, P. (2019). The neurocognitive bases of human volition. Annual Review of Psychology, 70, 9–28. https://doi.org/10.1146/annurev-psych-010418-103348
- Henriques, J. B., & Glowacki, J. M. (1994). Reward fails to alter response bias in depression. *Journal of Abnormal Psychology*, 103(3), 460–466. https://doi.org/ 10.1037/0021-843X.103.3.460
- Huys, Q. J. M., & Dayan, P. (2009). A Bayesian formulation of behavioral control. Cognition, 113(3), 314–328. https://doi.org/10.1016/j.cognition.2009.01.008
- Karsh, N., & Eitam, B. (2015). I control therefore I do: Judgments of agency influence action selection. *Cognition*, 138, 122–131. https://doi.org/10.1016/j. cognition.2015.02.002
- Karsh, N., Eitam, B., Mark, I., & Higgins, E. T. (2016). Bootstrapping agency: How control-relevant information affects motivation. *Journal of Experimental Psychology: General*, 145(4), 1333–1350. https://doi.org/10.1037/xge0000212
- Langer, E. J. (1975). The illusion of control. Journal of Personality and Social Psychology, 32(2), 311–328. https://doi.org/10.1037/0022-3514.32.2.311
- Lawlor, V. M., Webb, C. A., Wiecki, T. V., Frank, M. J., Trivedi, M., Pizzagalli, D. A., et al. (2020). Dissecting the impact of depression on decision-making. Psychological Medicine, 50(10), 1613–1622. https://doi.org/10.1017/S0033291719001570
- Leotti, L. A., & Delgado, M. R. (2011). The inherent reward of choice. *Psychological Science*, 22(10), 1310–1318. https://doi.org/10.1177/0956797611417005
- Leotti, L. A., & Delgado, M. R. (2014). The value of exercising control over monetary gains and losses. *Psychological Science*, 25(2), 596–604. https://doi.org/10.1177/0956797613514589
- Leotti, L. A., Iyengar, S. S., & Ochsner, K. N. (2010). Born to choose: The origins and value of the need for control. *Trends in Cognitive Sciences*, 14(10), 457–463. https://doi.org/10.1016/j.tics.2010.08.001
- Lewthwaite, R., Chiviacowsky, S., Drews, R., & Wulf, G. (2015). Choose to move: The motivational impact of autonomy support on motor learning. Psychonomic Bulletin & Review, 22, 1383–1388. https://doi.org/10.3758/s13423-015-0814-7
- Luo, X., Kang, G., Guo, Y., Yu, X., & Zhou, X. (2020). A value-driven McGurk effect: Value-associated faces enhance the influence of visual information on audiovisual speech perception and its eye movement pattern. Attention, Perception, & Psychophysics, 82, 1928–1941. https://doi.org/10.3758/s13414-019-01918-x
- Meng, X., Rosenthal, R., & Rubin, D. B. (1992). Comparing correlated correlation coefficients. Psychological Bulletin, 111(1), 172–175. https://doi.org/10.1037/0033-2909.111.1.172
- Mineka, S., & Hendersen, R. W. (1985). Controllability and predictability in acquired motivation. Annual Review of Psychology, 36, 495–529. https://doi.org/10.1146/ annurev.ps.36.020185.002431

- Moore, J., & Haggard, P. (2008). Awareness of action: Inference and prediction. Consciousness and Cognition, 17(1), 136–144. https://doi.org/10.1016/j. concog.2006.12.004
- Moore, J. W., Lagnado, D., Deal, D. C., & Haggard, P. (2009). Feelings of control: Contingency determines experience of action. *Cognition*, 110(2), 279–283. https://doi.org/10.1016/j.cognition.2008.11.006
- Murayama, K., Izuma, K., Aoki, R., & Matsumoto, K. (2016). "Your choice" motivates you in the brain: The emergence of autonomy neuroscience. Recent Developments in Neuroscience Research on Human Motivation, 19, 9–25. https://doi.org/10.1108/ S0749-742320160000019004
- Murayama, K., Matsumoto, M., Izuma, K., Sugiura, A., Ryan, R. M., Deci, E. L., et al. (2015). How self-determined choice facilitates performance: A key role of the ventromedial prefrontal cortex. *Cerebral Cortex*, 25(5), 1241–1251. https://doi.org/ 10.1093/cercor/bht317
- Murty, V. P., DuBrow, S., & Davachi, L. (2015). The simple act of choosing influences declarative memory. *Journal of Neuroscience*, 35(16), 6255–6264. https://doi.org/ 10.1523/JNEUROSCI.4181-14.2015
- Ort, E., Fahrenfort, J. J., & Olivers, C. N. L. (2017). Lack of free choice reveals the cost of having to search for more than one object. *Psychological Science*, 28(8), 1137–1147. https://doi.org/10.1177/0956797617705667
- Patall, E. A. (2019). The complex role of choice in human motivation and functioning. In R. M. Ryan (Ed.), *The Oxford handbook of human motivation, 2nd edition (135–155)*. New York: NY: Oxford University Press. https://doi.org/10.1093/oxfordhb/ 9780190666453.013.8.
- Patall, E. A., Cooper, H., & Robinson, J. C. (2008). The effects of choice on intrinsic motivation and related outcomes: A meta-analysis of research findings. *Psychological Bulletin*, 134(2), 270–300. https://doi.org/10.1037/0033-2909.134.2.270
- Patall, E. A., Cooper, H., & Wynn, S. R. (2010). The effectiveness and relative importance of choice in the classroom. *Journal of Educational Psychology*, 102(4), 896–915. https://doi.org/10.1037/a0019545
- Peterson, D. A., Lotz, D. T., Halgren, E., Sejnowski, T. J., & Poizner, H. (2011). Choice modulates the neural dynamics of prediction error processing during rewarded learning. *NeuroImage*, 54, 1385–1394. https://doi.org/10.1016/j. neuroimage.2010.09.051
- Ratcliff, R. (1978). A theory of memory retrieval. *Psychological Review*, 85(2), 59–108. https://doi.org/10.1037/0033-295X.85.2.59
- Ratcliff, R., & McKoon, G. (2008). The diffusion decision model: Theory and data for two-choice decision tasks. *Neural Computation*, 20, 873–922. https://doi.org/10.1162/neco.2008.12-06-420
- van Ravenzwaaij, D., Donkin, C., & Vandekerckhove, J. (2017). The EZ diffusion model provides a powerful test of simple empirical effects. *Psychonomic Bulletin & Review*, 24, 547–556. https://doi.org/10.3758/s13423-016-1081-y
- Reber, R., Canning, E. A., & Harackiewicz, J. M. (2018). Personalized education to increase interest. *Current Directions in Psychological Science*, 27(6), 449–454. https://doi.org/10.1177/0963721418793140
- Redgrave, P., Prescott, T. J., & Gurney, K. (1999). Is the short-latency dopamine response too short to signal reward error? *Trends in Neurosciences*, 22(4), 146–151. https://doi.org/10.1016/S0166-2236(98)01373-3
- Rigoni, D., Kühn, S., Sartori, G., & Brass, M. (2011). Inducing disbelief in free will alters brain correlates of preconscious motor preparation: The brain minds whether we believe in free will or not. Psychological Science, 22(5), 613–618. https://doi.org/ 10.1177/0956797611405680
- Rigoni, D., Wilquin, H., Brass, M., & Burle, B. (2013). When errors do not matter: Weakening belief in intentional control impairs cognitive reaction to errors. *Cognition*, 127(2), 264–269. https://doi.org/10.1016/j.cognition.2013.01.009
- Sanli, E. A., Patterson, J. T., Bray, S. R., & Lee, T. D. (2013). Understanding self-controlled motor learning protocols through the self-determination theory. Frontiers in Psychology, 3, 611. https://doi.org/10.3389/fpsyg.2012.00611
- Soon, C. S., Brass, M., Heinze, H., & Haynes, J. (2008). Unconscious determinants of free decisions in the human brain. *Nature Neuroscience*, 11, 543–545. https://doi.org/ 10.1038/nn.2112
- Theeuwes, J. (1991). Cross-dimensional perceptual selectivity. Perception & Psychophysics, 50(2), 184-193. https://doi.org/10.3758/bf03212219
- Thompson, S. C., Armstrong, W., & Thomas, C. (1998). Illusions of control, underestimations, and accuracy: A control heuristic explanation. *Psychological Bulletin*, 123(2), 143–161. https://doi.org/10.1037/0033-2909.123.2.143
- Wagenmakers, E., Love, J., Marsman, M., Jamil, T., Ly, A., Verhagen, J., et al. (2018). Bayesian inference for psychology. Part II: Example applications with JASP. *Psychonomic Bulletin & Review, 25*, 58–76. https://doi.org/10.3758/s13423-017-
- Wagenmakers, E., Marsman, M., Jamil, T., Ly, A., Verhagen, J., Love, J., et al. (2018). Bayesian inference for psychology. Part I: Theoretical advantages and practical ramifications. Psychonomic Bulletin & Review, 25, 35–57. https://doi.org/10.3758/ s13423-017-1343-3
- Wagenmakers, E. J., van der Maas, H. L. J., & Grasman, R. P. P. P. (2007). An EZdiffusion model for response time and accuracy. Psychonomic Bulletin & Review, 14 (1), 3–22. https://doi.org/10.3758/BF03194023
- Wegner, D. M., & Wheatley, T. (1999). Apparent mental causation. American Psychologist, 54(7), 480–492. https://doi.org/10.1037/0003-066X.54.7.480
- Wolfe, J. M. (1994). Guided search 2.0 a revised model of visual search. Psychonomic Bulletin & Review, 1(2), 202–238. https://doi.org/10.3758/BF03200774